

Sinteso™/ Cerberus™ PRO

Input module, input/output module FDCI221, FDCI0221



Input module and input/output module for the automatically addressed detector line FDnet/C-NET

- Input module FDCI221:
 - Monitorable contact input for reporting technical statuses or activating an alarm
- Input/output module FDCIO221:
 - Control output with potential-free relay contact for activation of alarming devices, fans, air conditioning systems, lift controls, etc.
 - Monitorable contact input for reporting technical statuses or activating an alarm
 - Use as a monitored output with a separate power supply, e.g., for operating acoustic signal transmitters
- LED indicator for input/output statuses and for fault, test, localization
- Power supply and communication via FDnet/C-NET (addressed individually)
- Address automatically issued during commissioning
- Two-wire installation for all cable types



Features

- Transparent housing, ensuring that indicators are easy to see
- Protected electronics
- Integrated line separator
- Chronological status monitoring
- Supply via FDnet/C-NET, auxiliary supply only required if the output is configured as monitored (FDClO221)
- Microprocessor-controlled signal processing
- Different mounting options
- For dry areas
- In humid environments, use additional housing FDCH221

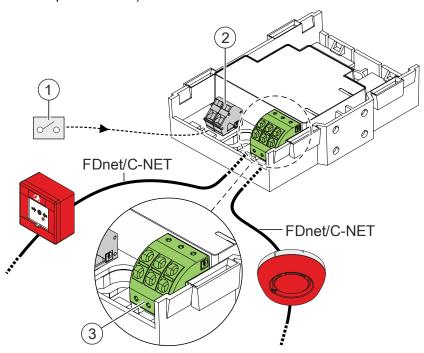
Eco-friendly

- Environmentally friendly processing
- Reusable materials
- Electronic parts and synthetic materials can be easily separated

Functions

FDCI221 input module

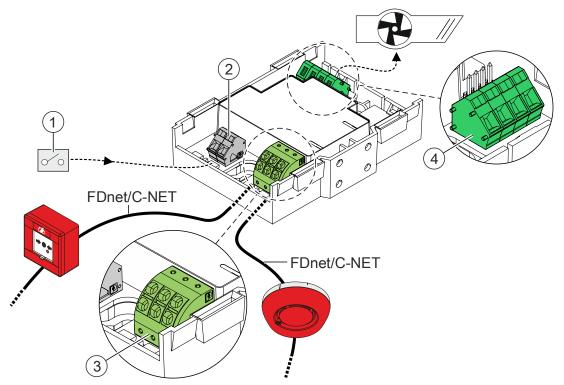
- Input for potential-free detector contact
- Monitoring the input line for open line and short-circuit with terminating resistors
- The input for status or alarm messages can be configured using the fire control panel.
- Status indicator by means of LED
- Fields of application:
 - To activate a potential-free normally open or normally closed contact in order to report technical statuses (e.g., door or fan control) or to activate an alarm (e.g., sprinkler alarm)



1	Potential-free detector contact	3	Connections for the detector line
2	Connections for the input		

FDCIO221 input/output module

- Input for potential-free detector contact
- Monitoring the input line for open line and short-circuit with terminating resistors
- The input for status or alarm messages can be configured using the fire control panel.
- Output which can be configured via jumper:
 - Not monitorable: Potential-free relay contact (AC 22 V, 2 A or DC 30 V, 2 A)
 - Monitorable: Relay contact (DC 30 V, 2 A)
- Status indicator by means of LED
- Fields of application:
 - To activate a potential-free normally open or normally closed contact in order to report technical statuses (e.g., fan control) or to activate an alarm (e.g., sprinkler alarm)
 - For decentralized activation of alarming devices, fans, air conditioning systems, lift controls, etc.



1	Potential-free detector contact	3	Connections for the detector line
2	Connections for the input	4	Connections for the output

Type Overview

Туре	Designation	Order number	Weight [kg]
FDCI221	Input module incl. 2 resistors, 2 mounting feet	S54312-F1-A1	0.060
FDCIO221	Input/output module incl. 2 resistors, 2 mounting feet	S54312-F2-A1	0.066

Accessories for input module FDCl221, input/output module FDCl0221

Туре	Designation	Order number	Weight [kg]
FDCH221	Housing with cover, seal, and screws	S54312-F3-A1	0.282
_	M20 x 1.5 metal cable gland	A5Q00004478	0.036
_	M20 metal counter nut	A5Q00004479	0.006
DBZ1190-AB	0.52.5 mm ² (3-pin) connection terminal	BPZ:4942340001	0.001

Replacement material for input module FDCl221, input/output module FDClO221

Туре	Designation	Order number	Weight [kg]
FDCM291	Mounting foot	A5Q00003855	0.001

Product documentation

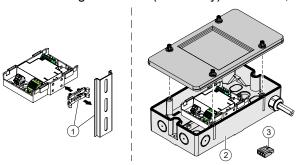
Document ID	Name	
008164	Equipment overview Sinteso™ Detector system FD20	
008331	List of compatibility (for 'Sinteso™' product line)	
A6V10229261	List of compatibility (for 'Cerberus™ PRO' product line)	
A6V10211122	Technical Manual Input module FDCl221, input/output module FDClO221	
A6V10212086 Installation Input module FDCl221, Input/Output module FDCl0221, Housing FDCH222		

Related documents such as environmental declarations, CE declarations, etc., can be downloaded at the following Internet address: http://siemens.com/bt/download

Mounting

Mounting options

- Directly on the mounting surface
- Series mounting on a U-rail TS35
- Surface-mounted or recess-mounted cable entry
- In housing FDCH221 (accessory) with cover, seal, and screws for wet areas



- 1 Series mounting using mounting feet supplied, on U-rail TS35
- 2 Mounting in housing FDCH221 (accessory)
- 3 Use auxiliary terminals DBZ1190-AB for shielded cables

Disposal



The device is considered an electronic device for disposal in accordance with the European Guidelines and may not be disposed of as domestic garbage.

- Dispose of the device through channels provided for this purpose.
- Comply with all local and currently applicable laws and regulations.

Technical data

	FDCl221	FDCIO221	
Operating voltage	DC 1233 V		
Operating current (quiescent)	Max. 0.3 mA	Max. 0.4 mA	
Relay output (ohmic)	-	AC 22 V, 2 A, max. 44 VA DC 30 V, 2 A, max. 60 W	
Line resistance (input)	Max.	20 Ω	
Operating temperature	-25•	+70 °C	
Storage temperature	-30	+75 °C	
Air humidity (non-condensing)	≤95	% rel.	
Communication protocol	FDnet	/C-NET	
Connection terminals	0.22.5 mm²		
Color Housing Cover Housing FDCH221	~RAL 9010, pure white Transparent matt ~RAL 9010, pure white		
Protection category (IEC 60529) When mounted on a U-rail in a fire control panel With housing FDCH221	IP30 IP65		
Standards	EN 54-17, EN 54-18		
Approvals VdS LPCB FM	G209066 531h/01 3038448	G209067 531h/02 3038448	
DNV GL (Marine)	MEDB00003UU		
System compatibility FDnet C-NET	FS20 FS720		



FDCI221

Siemens Schweiz AG; Theilerstrasse 1a CH-6300 Zug Technical data: see doc. **A6V10211122**

FDCl221 - Input/output device incl. short-circuit isolator for use in fire detection and fire alarm systems installed in buildings.

305/2011/EU (CPR): EN 54-17 / EN 54-18 ; 2014/30/EU (EMC): EN 50130-4 / EN 61000-6-3 ; 2011/65/EU (RoHS): EN 50581

The declared performance and conformity can be seen in the Declaration of Performance (DoP) and the EU Declaration of Conformity (DoC), which is obtainable via the Customer Support Center: Tel. +49 89 9221-8000 or https://siemens.com/bt/download

DoP No.: 0786-CPR-20709; DoC No.: CED-FDCI221

10 **((0** 0786

FDCIO221

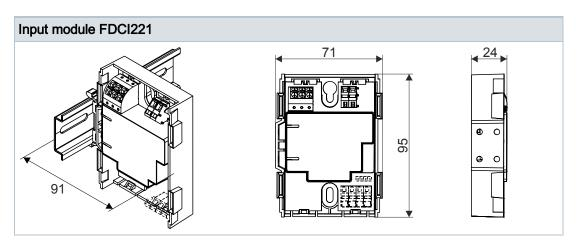
Siemens Schweiz AG; Theilerstrasse 1a CH-6300 Zug Technical data: see doc. **A6V10211122**

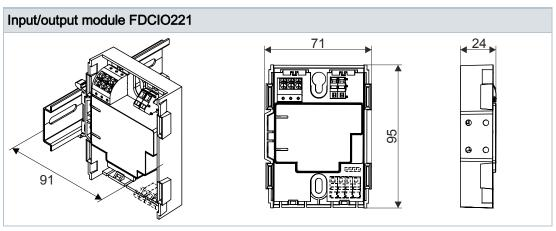
FDCIO221 -linput/output device incl. short-circuit isolator for use in fire detection and fire alarm systems installed in buildings.

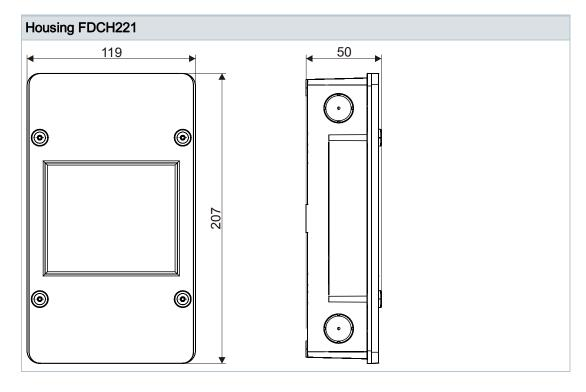
305/2011/EU (CPR): EN 54-17 / EN 54-18 ; 2014/30/EU (EMC): EN 50130-4 / EN 61000-6-3 ; 2011/65/EU (RoHS): EN 50581

The declared performance and conformity can be seen in the Declaration of Performance (DoP) and the EU Declaration of Conformity (DoC), which is obtainable via the Customer Support Center: Tel. +49 89 9221-8000 or https://siemens.com/bt/download

DoP No.: 0786-CPR-20710; DoC No.: CED-FDCIO221







Issued by
Siemens Switzerland Ltd
Building Technologies Division
International Headquarters
Theilerstrasse 1a
CH-6300 Zug
Tel. +41 58 724 2424
www.siemens.com/buildingtechnologies

© Siemens Switzerland Ltd, 2009 Technical specifications and availability subject to change without notice.

 Document ID
 A6V10202196_k_en_- Manual FD20/FD720

 Edition
 2018-06-15
 Register 5